

TABLE OF CONTENTS

	MEET THE POPTROPICANS	١٧
	WELCOME UNIT	. 2
1	NATURE	6
	Game: Nature Tic-Tac-Toe	
2	·ME	16
	Project: Cool Costumes	
3	PETS	26
	Game: My Pet	_
Ц	HOME	26
	Project: Make a Collage	30
-	CLOTHES	46
3	Game: Can You Find It?	40
	CDADIC	
	SPORTS Project: Stay Fit, Stay Healthy	56
7	Game: Guess My Food	66
	•	
8	THINGS WE DO	76
	Project: Making Art	
	Wordlist	86
	Photo Credits	90



MEET THE POPTROPICANS





I'm **President Pop**.
I'm the President
of Space Island.



I'm the **park keeper**.
I like nature.



I'm **Shirley Homeland**. I work on Space Island.



My name is **Dr. Bones**. I have tickilitis.



I'm the **zookeeper**. I love animals.



My name is **Fid**. I have a house.



I'm Laurence Laundry.
I clean clothes.



My name is **Fashionista**. I love clothes.



My name is **Arnold**. I like sports.



I'm **Ben Beamaway**. I have a restaurant.



I'm a **gardener**. I plant flowers.



This is a **tifftiff plant**. It's the only medicine for tickilitis.

We're tricksters. We're pests!



yellow trickster



pink trickster



blue trickster



red trickster

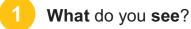


green trickster










 Ω 2

Talk about the characters. Then listen and read.









Listen and sing. Then find the tifftiff plant in the picture.





- a) Kim, Katy, PROD 1 and PROD 2 <
- b) Their mission
- c) Captain Conrad
- d) Tifftiff plants
- e) President Pop

- 1 are found on the island.
- 2 is to find the tifftiff plant.
- 3 welcomes the team.
- 4 is happy to meet President Pop.
- **5** are members of the mission.



6

Look at the comic strip in Activity 2. **Number** the pictures in order.














1 NATURE

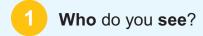










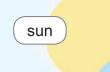





2 What do you know?



Listen, then **find** the vocabulary words in the picture.











Listen and **read**. **Underline** the vocabulary from Activity 3.



Hello! Welcome to the park. There are a lot of things to see. Look! There's a pond here and there's a big rock.



There are insects!



Ooh, yes.



There are trees.



And there are blue birds. Look!



The flowers are beautiful. Mmm...



Ooh, the sun is hot. I like the park.

5 **Unscramble** the letters and **write** the vocabulary.

birds	tlowers	insects
pond	rock	trees

a) wrefols: <u>flowers</u>

b) opnd: _____

c) rkoc: ____

d) seincts: _____

e) etres: _____

f) sdrib: _____

Unit 1 • Nature Lesson 1



6

Listen and chant.



There's a pond, a blue pond.
There's a rock, a brown rock.
There's an animal, a purple animal.
There are birds, blue birds.
There are insects, pink insects.
There are flowers, yellow flowers.





There is / There are

How many animals are there?

There's one purple animal.

How many birds are there?

There are two blue birds.

7

Match the questions with the answers.

- a) How many ponds are there?-
- b) How many birds are there?
- c) How many rocks are there?
- d) How many animals are there?
- e) How many insects are there?
- f) How many mushrooms are there?

- **1** There are four mushrooms.
- **2** There's one pond.
- **3** There are three pink insects.
- 4 There are two blue birds.
- **5** There's one brown rock.
- **6** There's one purple animal.





Practise asking and answering with a friend.



How many mushrooms are there?

There are four mushrooms.

How many animals are there?



There's one purple animal.






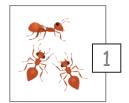
Listen and **number**. Then **say**.



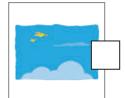
a) butterflies



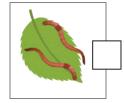
b) wind




c) ants



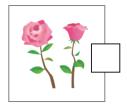
d) sky



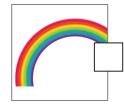
e) worms



f) spiders



g) roses



h) rainbow





With a friend, **complete** the chart.

	U	/

ants roses butterflies spiders

flowers trees mushrooms worms

ants

Plants	lants
---------------	-------

Ants are animals. Do you agree?

Let me see... Yes, I do. Let's write it in the chart.





Look at the picture below. What is the text about? _____

Read about a special flower. **Complete** the sentences.

birds colours flowers metres orange six sunflowers seeds

Sunflowers

Sunflowers are very beautiful	They look like the sun.
Sunflowers are easy plants to grow, but the	ere are some important rules to follow.
Sunflowers grow in warm climates. They	need to be in the sun for at least
hours each day. T	hese plants can grow up to five
tall.	
Sunflowers are also grown for their food.	There are up to 2000 in
the centre of a sunflower.	like to eat sunflower seeds.
There are more than 60 types of sunflower	rs. They can be different,
including yellow,	, red, beige and purple.



FOOLS?

Some/Any

There are some spiders.	There aren't any spiders.
Is there a rainbow?	Yes, there is. / No, there isn't.
Is there any wind?	Yes, there's some wind. No, there isn't any wind.
Are there any ants?	Yes, there are. / No, there aren't.

- 13 Read the text in Activity 12 again. Then write.
 - a) Are there any sunflowers in cold climates?

No, there <u>aren't</u>

- b) Are there any animals that like sunflower seeds?

 Yes, there _____
- c) Are there any purple sunflowers?

_____, there are.

d) Are there any blue sunflowers?

_____, there aren't.






Choose a picture and **write** a description. Then have a friend **guess**.

WRITING AND SPEAKING







In my picture, there are _____

There aren't _____



Are there any insects?

Is it picture 3?

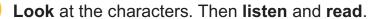
Yes, there are five.



Yes, it is! My turn.

© ERPI Reproduction prohibited

11



ISLAND ADVENTURE









PROD 2

















© ERPI Reproduction prohibited





Talk about the comic strip.

- a) What are the children looking for?
- b) What does a tifftiff plant look like?
- c) What does the animal look like?





Read the comic strip again and **answer**. Then **check** with a friend.

- a) Tifftiff plants are brown and big.
- b) PROD 1 pushes PROD 2 into the water.
- c) The trickster pushes PROD 2 into the water.
- d) PROD 2 is happy in the water.
- e) They find a tifftiff plant.

No
X

	We can do it!
Great work, partner!	

I CAN DO IT!





Draw a nature picture and **write** about it.

In my picture, there is	
T.	



I can identify common nature words.

I can ask and answer about how many there are.

I can understand a text about sunflowers.

There aren't any _____



© ERPI Reproduction prohibited

Unit 1 • Nature Lesson 7

Game



Step 1: Read the instructions.

Number of players: 2

You need:

- 1 game board
- 9 paper tokens per player



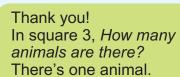
- Take turns reading the question on a square.
- If you answer correctly, place a token on the square.
- The first player to complete a row wins.



Step 2: Look at the model below.



In square 5,
Are there any
mushrooms?
Yes, there are.
Your turn!















Nature Tic-Tac-Toe













15

Unit 1 • Nature Game